# **CERVARIX®**

#### **SCHEDULING STATUS:**

S2

# PROPRIETARY NAME AND DOSAGE FORM: CERVARIX®

Human Papillomavirus vaccine Types 16 and 18 (Recombinant AS04 adjuvanted). Suspension for injection.

## **COMPOSITION:**

1 dose (0,5 ml) contains:

Human Papillomavirus type 16 L1 protein<sup>1</sup> 20 μg
Human Papillomavirus type 18 L1 protein<sup>1</sup> 20 μg
3-O-desacyl-4'- monophosphoryl lipid A (MPL)<sup>2</sup> 50 μg
Aluminium hydroxide, hydrated<sup>2</sup> 0,5 mg Al<sup>3+</sup>

# **Excipients:**

Sodium chloride, sodium dihydrogen phosphate dihydrate, water for injections.

#### PHARMACOLOGICAL CLASSIFICATION:

A 30.2 Antigens

# PHARMACOLOGICAL ACTION:

# **Pharmacodynamic Properties:**

### Mechanism of Action:

Persistent infection with oncogenic HPV types has been demonstrated to be responsible for virtually all cases of cervical cancer worldwide.

CERVARIX is a non-infectious recombinant vaccine prepared from the highly purified viruslike particles (VLPs) of the major capsid L1 protein of oncogenic HPV types 16 and 18. Since the VLPs contain no viral DNA, they cannot infect cells, reproduce or cause disease. Animal studies have shown that the efficacy of L1 VLP vaccines is largely mediated by the development of a humoral immune response and cell-mediated immune memory.

CERVARIX is adjuvanted with AS04 which has been shown in clinical trials to induce a higher and long lasting immune response compared to the same antigens adjuvanted with aluminium salt [Al(OH)<sub>3</sub>] alone.

Invasive cervical cancer includes squamous cervical carcinoma (84 %) and adenocarcinoma (16 %, up to 20 % in developed countries with screening programs).

HPV-16 and HPV-18 are responsible for approximately 70 % of cervical cancers, 80 % of valvar and vaginal cancers, 90 % of anal cancers, 70 % of HPV related high-grade vulvar (VIN 2/3) and vaginal intra-epithelial neoplasma (ValN 2/3) and 78 % of HPV related high-grade anal (AlN 2/3) intraepithelial neoplasma across all regions worldwide. Other oncogenic HPV types (HPV-31, -33, -35, -39, -45, -51, -52, -56, -58, -59, -66, -68) can also cause ano-genital cancers. HPV-16, -18, -45 and -31 are the 4 most common types identified in squamous cervical carcinoma (approximately 76 %) and adenocarcinoma (approximately 91 %).

# Evidence of Anamnestic (Immune Memory) Response:

The administration of a challenge dose after a mean of 6,8 years following the first vaccination elicited an anamnestic immune response to HPV-16 and HPV-18 (by ELISA and pseudovirion-based neutralizing assay) at day 7. One month after the challenge dose, GMTs exceeded those observed one month after the primary vaccination course.

An anamnestic response was also observed for the related types HPV-31 and HPV-45 by ELISA.

## Prophylactic Vaccine Efficacy:

<sup>&</sup>lt;sup>1</sup> L1 protein in the form of non-infectious virus-like particles (VLPs) produced by recombinant DNA technology using a Baculovirus expression system

<sup>&</sup>lt;sup>2</sup> The GlaxoSmithKline proprietary AS0<sub>4</sub> adjuvant system is composed of aluminium hydroxide and 3-O-desacyl-4'- monophosphoryl lipid A (MPL) (see PHARMACOLOGICAL ACTION)

# Clinical efficacy in women aged 15-25 years:

The efficacy of CERVARIX was assessed in 2 controlled, double-blind, randomised clinical studies (HPV-001/007 and HPV-008) that included a total of 19 778 women aged 15 to 25 years at enrollment.

The clinical trial HPV-001/007 was conducted in North America and Latin America. Study HPV-023 followed-up subjects from the Brazilian cohort of study 001/007. Study entry criteria were: negative for oncogenic HPV DNA (HPV-16, -18, -31, -33, -35, -39, -45, -51,

-52, -56, -58, -59, -66 and -68) in cervical samples, seronegative for HPV-16 and HPV-18 antibodies and normal cytology.

These characteristics are representative of a population presumed naïve to oncogenic HPV types prior to vaccination.

The clinical trial HPV-008 was conducted in North America, Latin America, Europe, Asia Pacific and Australia. Pre-vaccination samples were collected for oncogenic HPV DNA (HPV-16, -18, -31, -33, -35, -39, -45, -51, -52, -56, -58, -59, -66 and -68) testing and serum testing for HPV-16 and HPV-18 antibodies. Women were vaccinated regardless of baseline cytology and HPV serological and DNA status. These characteristics are representative of a population which includes women with evidence of past and/or current HPV infection.

As in any prophylactic efficacy trial, subjects initially infected with a particular HPV type were not eligible for the efficacy assessment of that type.

In both studies the following endpoints were evaluated:

- CIN2+ (cervical intra-epithelial neoplasia grade 2 and higher grade lesions)
- CIN1+ (cervical intra-epithelial neoplasia grade 1 and higher grade lesions)
- cytological abnormalities including atypical squamous cells of undetermined significance (ASC-US), low grade squamous intra-epithelial lesions (LSIL), high grade squamous intraepithelial lesions (HSIL) and ASC-US of suspected high grade (ASCH)
- 6 month persistent infection is defined as at least 2 positive samples with the same HPV type over a minimum interval of 5 months
- 12 month persistent infection is defined as at least 2 positive samples with the same HPV type over a minimum interval of 10 months.

In study HPV-008, the following endpoints were also evaluated:

- CIN3+ (cervical intra-epithelial neoplasia grade 3 and higher grade lesions)
- VIN1+ (vulvar intra-epithelial neoplasia grade 1 and higher grade lesions)
- ValN1+ (vaginal intra-epithelial neoplasia grade 1 and higher grade lesions).

Cervical intra-epithelial neoplasia (CIN) grade 2 and 3 (CIN2+) was used in the clinical trials as a surrogate marker for cervical cancer. Persistent infection that lasts for at least 6 months has also been shown to be a relevant surrogate marker for cervical cancer. Although CIN1 is not a surrogate marker for cervical cancer, these lesions require medical follow-up.

# 1. Vaccine efficacy against HPV-16/18 in women naïve to oncogenic HPV types (studies HPV-001/007/023)

Efficacy results for histological endpoints associated with HPV-16 and/or HPV-18 (HPV-16/18) observed in study HPV-001/007 (Total Cohort i.e. women who received at least one vaccine dose) are presented in Table 1 below.

Table 1: Vaccine efficacy against CIN2+ and CIN1+ associated with HPV-16/18

HPV-16/18 endpoint	CERVARIX N = 481	Control (Aluminium salt) N = 470	% Efficacy (95% CI)
	Numbe		
CIN2+	0	9	100 % (51,3; 100)
CIN1+	0	15	100 % (73,4; 100)

Efficacy against HPV-16/18 cytological abnormalities was 96,7 % (95 % CI: 87,3; 99,6).

Efficacy against HPV-16/18 persistent infection was 98,2 % (95 % CI: 89,5; 100) and 96,9 % (95 % CI: 81,4; 99,9) when using a 6-month and a 12-month definition, respectively.

In study HPV-023, subjects (N = 437) were followed-up to 9,4 years (approximately 113 months) after dose one. There were no new cases of infection or histopathological lesions associated with HPV-16/18 in the vaccine group. In the placebo group, there were 4 cases of

6-month persistent infection, 1 case of 12-month persistent infection and 1 case of CIN1+ associated with HPV-16/18.

In the descriptive combined analysis of studies HPV-001/007/023, efficacy against HPV-16/18 incident and 6-month persistent infection was 91.0% (95 % CI: 80.2; 96.5) and 96.8% (95 % CI: 80.4; 99.9), respectively.

Despite evidence of continuous exposure to HPV infections as observed in the control group, there is no evidence of waning protection in vaccinated women.

# 2. Vaccine efficacy in woman with evidence of past and/or current HPV infection (study HPV-008)

In study HPV-008, the primary analyses of efficacy were performed on the 'According to Protocol cohort' (ATP cohort: including women who received 3 vaccine doses and were naïve to the relevant HPV type at month 0 and month 6) and the 'Total Vaccinated Cohort-1' (TVC-1 cohort: including women who received at least one vaccine dose and were naïve to the relevant HPV type at month 0). Both cohorts included women with normal or low-grade cytology at baseline and excluded only women with high-grade cytology (0,5 %).

In addition, analyses of efficacy were performed on the broader 'Total Vaccinated Cohort' (TVC: including all vaccinated women) and TVC-naïve (including all vaccinated subjects (who received at least one dose of vaccine) who had normal cytology, were HPV DNA negative for 14 oncogenic HPV types and seronegative for HPV-16 and HPV-18 at baseline).

# 2.1 Summary of efficacy results:

In study HPV-008, statistically significant vaccine efficacy against HPV-16/18 was demonstrated in the ATP cohort and the TVC-1 cohort for the following endpoints (see section 2.2.1 for detailed efficacy results):

- Histological endpoints:
  - CIN2+ and CIN1+ (Tables 2 and 3)
    In addition, statistically significant vaccine efficacy against CIN2+ was demonstrated for HPV-16 and HPV-18 individually
- Virological and cytological endpoints
  - 6-month and 12-month persistent infection (Table 4)
  - cytological abnormalities (≥ ASCUS) (Table 4)
- Vulvar and vaginal endpoints
  - VIN1+ or ValN1+.

In addition to vaccine efficacy against HPV-16 and HPV-18, the following was demonstrated in study HPV-008:

- Vaccine efficacy against CIN3+, CIN2+ and CIN1+ irrespective of HPV DNA type in the lesion and regardless of initial serostatus was demonstrated in the TVC and TVC-naïve cohorts. TVC-1 and the broader TVC cohort. In the same cohorts, CERVARIX was also efficacious in reduction of local cervical therapy (see section 2.2.2 for detailed efficacy results).
- Vaccine efficacy against other non-vaccine oncogenic HPV types was demonstrated in the ATP cohort and the TVC-1 cohort (see section 2.2.3 for detailed efficacy results).

# 2.2 Detailed efficacy results:

# 2.2.1 Prophylactic efficacy against HPV-16/18 in women with current or prior oncogenic HPV infection

In study HPV-008, approximately 26 % of women had evidence of current and/or prior HPV-16/18 infection and less than 1 % of women were HPV DNA positive for both HPV-16 and HPV-18 types at baseline.

The final analysis of study HPV-008 was event-triggered, i.e. was performed when at least 36 CIN2+ cases associated with HPV-16/18 were accrued in the ATP cohort. The mean follow-up was approximately 39 months - post dose one.

End of study analysis was performed at the end of the 4-year follow-up period (i.e. 48 months post dose one) and included all subjects from the Total Vaccinated Cohort (TVC).

Table 2: Vaccine efficacy against CIN3+, CIN2+ and CIN1+ associated with HPV-16/18 -

Protocol-specified analysis (ATP and TVC-1)

				Final stu	dy anal	ysis		Е	nd of study	analysis	
HPV 16	HPV 16/18 endpoint		CERVARIX		trol	% Efficacy	CERVA	RIX	Control		% Efficacy
		N	n	N	n	(96,1% CI)	N	n	N	n	(95 % CI)
CIN3+	ATP <sup>(1)</sup>	7344	2	7312	10	80,0 %	7338	2	7305	24	91,7 %
						(0,3; 98,1)					(66,6; 99,1)
	TVC-1(2)	8040	2	8080	22	90,9 %	8068	2	8103	40	95,0 %
						(60,8; 99,1)					(80,7;99,4)
CIN2+	ATP <sup>(1)</sup>	7344	4	7312	56	92,9 %	7338	5	7305	97	94,9 %
						(79,9; 98,3)					(87,7; 98,4)
	TVC-1(2)	8040	5	8080	91	94,5 %	8068	6	8103	135	95,6 %
						(86,2; 98,4)					(90,1; 98,4)
CIN1+	ATP <sup>(1)</sup>	7344	8	7312	96	91,7 %	7338	12	7305	165	92,8 %
						(82,4; 96,7)					(87,1; 96,4)
	TVC-1(2)	8040	11	8080	135	91,8 %	8068	15	8103	210	92,9 %
						(84,5; 96,2)					(88,0; 96,1)

N = number of subjects included in each group

In addition, at the time of final study analysis, statistically significant vaccine efficacy against CIN2+ associated with HPV-16 and HPV-18 individually was demonstrated for both cohorts in the protocol-specified analysis.

Further investigation identified that several CIN3+, CIN2+ and CIN1+ cases had multiple oncogenic HPV types in the lesion. In order to distinguish between the HPV type(s) most likely to be responsible for a lesion, from the HPV type(s) only temporally associated, an HPV type assignment was applied (exploratory analysis). The HPV type assignment considered the HPV types detected by Polymerase Chain Reaction (PCR) in at least one of the two preceding cytologic samples, in addition to types detected in the lesion. Based on this HPV type assignment, the analysis excluded CIN1+ and CIN2+ cases (in the vaccine group and in the control group) which were not considered to be causally associated with HPV-16 or HPV-18 infections acquired during the trial (see Table below).

Table 3: Vaccine efficacy against CIN3+, CIN2+ and CIN1+ associated with HPV-16/18 - HPV

type assignment (ATP and TVC-1)

HP	V 16/18		Ì	Final stud	y analy	sis		E	nd of study	analysis	
en	endpoint		CERVARIX Contro			ol % Efficacy		CERVARIX		trol	% Efficacy
		N	n	N	n	(96,1 % CI)	N	n	N	n	(95 % CI)
CIN3+	ATP <sup>(1)</sup>	7344	0	7312	8	100 %	7338	0	7305	22	100 %
						(36,4; 100)					(81,8; 100)
	TVC-1(2)	8040	0	8080	20	100 %	8068	0	8103	38	100 %
						(78,1; 100)					(89,8; 100)
CIN2+	ATP <sup>(1)</sup>	7344	1	7312	53	98,1 %	7338	1	7305	92	98,9 %
						(88,4; 100)					(93,8; 100)
	TVC-1(2)	8040	2	8080	87	97,7 %	8068	2	8103	128	98,4 %
						(91,0; 99,8)					(94,3; 99,8)
CIN1+	ATP <sup>(1)</sup>	7344	2	7312	90	97,8 %	7338	3	7305	154	98,1 %
						(91,4; 99,8)					(94,3; 99,6)
	TVC-1(2)	8040	5	8080	128	96,1 %	8068	6	8103	196	97,0 %
						(90,3; 98,8)					(93,3; 98,9)

N = number of subjects included in each group

n = number of cases

<sup>3</sup> doses of vaccine, DNA negative and seronegative at month 0 and DNA negative at month 6 to the relevant HPV type (HPV-16 or HPV-18)

at least one dose of vaccine, DNA negative and seronegative at month 0 to the relevant HPV type (HPV-16 or HPV-18)

n = number of cases

<sup>(1) 3</sup> doses of vaccine, DNA negative and seronegative at month 0 and DNA negative at month 6 to the relevant HPV type (HPV-16 or

at least one dose of vaccine, DNA negative and seronegative at month 0 to the relevant HPV type (HPV-16 or HPV-18)

In addition, at the time of final study analysis, statistically significant vaccine efficacy against CIN2+ associated with HPV-16 and HPV-18 individually was demonstrated for both cohorts in the HPV type assignment.

Table 4: Vaccine efficacy against virological and cytological endpoints associated with HPV-16/18 (ATP and TVC-1)

			Final study analysis					Е	nd of stud	y analysi	s
HPV 16/18 e	endpoint	CERVARIX		Con	trol	% Efficacy	CERVA	ARIX	Control		% Efficacy
		N	n	N	n	(96,1 % CI)	N	n	N	n	(95% CI)
Virological endp	oints										
6 month persistent	ATP <sup>(1)</sup>	7177	29	7122	488	94,3 % (91,5; 96,3)	7182	35	7137	588	94,3 % (92,0; 96,1)
infection	TVC-1 <sup>(2)</sup>	7941	67	7964	661	90,2 % (87,3; 92,6)	7976	73	7999	770	91,0 % (88,5; 93,0)
12-month persistent	ATP <sup>(1)</sup>	7035	20	6984	227	91,4 % (86,1; 95,0)	7082	26	7038	354	92,9 % (89,4; 95,4)
infection	TVC-1 <sup>(2)</sup>	7812	51	7823	340	85,3 % (79,9; 89,4)	7864	58	7880	478	88,2 % (84,5; 91,2)
Cytological endp	oint										
Cytological abnormalities	ATP <sup>(1)</sup>	7340	48	7312	427	89,0 % (84,9; 92,7)	7334	55	7305	575	90,7 % (87,8; 93,1)
(≥ASCUS)	TVC-1 <sup>(2)</sup>	8040	75	8080	553	86,7 % (82,8; 89,8)	8068	84	8103	714	88,6 % (85,6; 91,0)

N = number of subjects included in each group

At the time of the final study analysis, statistically significant vaccine efficacy against VIN1+ or VaIN1+ associated with HPV-16/18 was observed in both cohorts: 80,0 % (96,1 % CI: 0,3; 98,1) in the ATP cohort and 83,2 % (96,1 % CI: 20,2; 98,4) in the TVC-1 cohort. At the end of study analysis, vaccine efficacy against VIN1+ or VaIN1+ associated with HPV-16/18 was 75,1 % (95 % CI: 22,9; 94,0) in ATP cohort and 77,7 % (95 % CI: 32,4; 94,5) in TVC-1 cohort. There were 2 cases of VIN2+ or VaIN2+ associated with HPV-16 or HPV-18 in the vaccine group and 7 cases in the control group in the ATP cohort. The study was not powered to demonstrate a difference between the vaccine and the control group for these endpoints.

There was no evidence of protection from disease caused by the HPV types for which subjects were HPV DNA positive at study entry. However, individuals already infected with one of the vaccine-related HPV types prior to vaccination were protected from clinical disease caused by the other vaccine HPV type.

# 2.2.2 Overall impact of the vaccine on HPV disease burden

The overall vaccine efficacy irrespective of HPV DNA type in the lesion and stratified by baseline HPV DNA and serostatus was evaluated in study HPV-008.

In the TVC and TVC-naïve cohorts which included all vaccinated women, vaccine efficacy against CIN3+, CIN2+ and CIN1+ was demonstrated (Table 5). The impact of CERVARIX on reduction of local cervical therapy (Loop Electro-Excision Procedure, Cone, Knife or Laser) was also demonstrated in the same cohorts (Table 5).

The TVC-naïve is a subset of the TVC that includes women with normal cytology, and who were HPV DNA negative for 14 oncogenic HPV types (HPV-16, -18, -31, -33, -35, -39, -45, -51, -52, -56, -58, -59, -66, -68) and seronegative for HPV-16 and HPV-18 at baseline.

n = number of cases

<sup>(1) 3</sup> doses of vaccine, DNA negative and seronegative at month 0 and DNA negative at month 6 to the relevant HPV type (HPV-16 or HPV-18)

<sup>2)</sup> at least one dose of vaccine, DNA negative and seronegative at month 0 to the relevant HPV type (HPV-16 or HPV-18)

Table 5: Vaccine efficacy irrespective of HPV DNA type in the lesion, regardless of initial serostatus

				Final stud	y analysis		End of study analysis				
		CERV	/ARIX	Co	ntrol	% Efficacy	CERV	ARIX	Con	trol	% Efficacy
		N	n	N	n	(96,1 % CI)	N	n	N	n	(95 % CI)
CIN3+	TVC naïve (1)	5449	3	5436	23	87,0 % (54,9; 97,7)	5466	3	5452	44	93,2 % (78,9; 98,7)
	TVC (2)	8667	77	8682	116	33,4 % (9,1; 51,5)	8694	86	8708	158	45,6 % (28,8; 58,7)
CIN2+	TVC naïve (1)	5449	33	5436	110	70,2 % (54,7; 80,9)	5466	61	5452	172	64,9 % (52,7; 74,2)
	TVC (2)	8667	224	8682	322	30,4 % (16,4; 42,1)	8694	287	8708	428	33,1 % (22,2; 42,6)
CIN1+	TVC naïve (1)	5449	106	5436	211	50,1 % (35,9; 61,4)	5466	174	5452	346	50,3 % (40,2; 58,8)
	TVC (2)	8667	451	8682	577	21,7 % (10,7; 31,4)	8694	579	8708	798	27,7 % (19,5; 35,2)
Local cervical	TVC naïve (1)	5449	26	5436	83	68,8 % (50,0; 81,2)	5466	43	5452	143	70,2 % (57,8; 79,3)
therapy	TVC (2)	8667	180	8682	240	24,7 % (7,4; 38,9)	8694	230	8708	344	33,2 % (20,8; 43,7)

N = number of subjects included in each group

# 2.2.3 Prophylactic efficacy against infection by oncogenic HPV types other than HPV-16 and HPV-18

In study HPV-008, vaccine efficacy against 12 non-vaccine oncogenic HPV types (HPV-31, -33, -35, -39, -45, -51, -52, -56, -58, -59, -66, -68) was evaluated in the ATP and the TVC-1 cohorts.

Vaccine efficacy against 6-month persistent infection and CIN2+ associated with individual non-vaccine oncogenic HPV types observed in the ATP cohort is presented in Table 6.

Table 6: Vaccine efficacy against non-vaccine oncogenic HPV types for 6-month persistent infection and CIN2+ (ATP cohort)

			ATP cohort(1)			
		6	month persistent in	nfection		
HPV type	F	inal study ana			nd of study ana	llysis
,,	CERVARIX	Control	% Efficacy (96,1 % CI)	CERVARIX	Control	% Efficacy (95 % CI)
	n	n		n	n	
HPV-16 rela	ted types <sup>(2)</sup>					
HPV-31	45	199	77,5 % (68,3; 84,4)	58	247	76,8 % (69,0; 82,9)
HPV-33	55	100	45,1 % (21,7; 61,9)	65	117	44,8 % (24,6; 59.9)
HPV-35	55	43	-28,4 % (-100,3; 17,2)	67	56	-19,8 % (-74,1; 17.2)
HPV-52	293	315	7,4 % (-9,9; 22,0)	346	374	8,3 % (-6,5; 21,0)
HPV-58	111	101	-10,3 % (-48,0; 17,7)	144	122	-18,3 % (-51,8; 7,7)
HPV-18 rela	ted types(2)					1 , , , , ,
HPV-39	147	149	1,0 % (-26,7; 22,7)	175	184	4,8 % (-17,7; 23,1)
HPV-45	19	79	76,1 % (59,1; 86,7)	24	90	73,6 % (58,1; 83,9)
HPV-59	56	59	4,8 %	73	68	-7,5 %

n = number of cases

<sup>(1)</sup> TVC naïve: includes all vaccinated subjects (who received at least one dose of vaccine) who had normal cytology, were HPV DNA negative for 14 oncogenic HPV types and seronegative for HPV-16 and HPV-18 at baseline.

<sup>(2)</sup> TVC: includes all vaccinated subjects (who received at least one dose of vaccine).

			ATP cohort(1)			
			month persistent in			
HPV type		inal study ana			End of study and	
	CERVARIX	Control	% Efficacy (96,1 % CI)	CERVARIX	Control	% Efficacy (95 % CI)
	n	n		n	n	
			(-42,4; 36,4)			(-51,8; 23,8)
HPV-68	138	134	-3,1 % (-33,4; 20,3)	165	169	2,6 % (-21,5; 21,9)
Other types	2)			•		, , , , , , , , , , , , , , , , , , , ,
HPV-51	304	354	14,5 % (-0,8; 27,4)	349	416	16,6 % (3,6; 27,9)
HPV-56	182	174	-5,0 % (-31,5; 16,1)	226	215	-5,3 % (-27,5; 13,1)
HPV-66	168	178	5,7 % (-18,4; 24,9)	211	215	2,3 % (-18,7; 19,6)
			CIN2+			
HPV type	I	inal study ana			End of study and	alvsis
,,	CERVARIX	Control	% Efficacy (96,1 % CI)	CERVARIX	Control	% Efficacy at end of study
	n	n	1 (**, *** )	n	n	(95 % CI)
HPV-16 relat	ed types(2)		•	•		,
HPV-31	2	25	92,0 % (66,0; 99,2)	5	40	87,5 % (68,3; 96,1)
HPV-33	12	25	51,9 % (-2,9; 78,9)	13	41	68,3 % (39,7; 84,4)
HPV-35	1	6	83,3 % (-49,1; 99,7)	3	8	62,5 % (-56,5; 93,6)
HPV-52	12	14	14,3 % (-108,1; 65,4)	24	33	27,6 % (-26,3; 59,1)
HPV-58	6	17	64,5 % (1,5; 89,2)	15	21	28,5 % (-45,5; 65,7)
HPV-18 relat	ed types(2)					
HPV-39	3	10	69,8 % (-24,2; 95,2)	4	16	74,9 % (22,3; 93,9)
HPV-45 <sup>(3)</sup>	0	4	100 % (-67,8; 100)	2	11	81,9 % (17,0; 98,1)
HPV-59	1	4	74,9 % (-178,6; 99,6)	1	5	80,0 % (-79,1; 99,6)
HPV-68	5	11	54,4 % (-49,8; 88,4)	11	15	26,8 % (-70,7; 69,6)
Other types	2)					
HPV-51	10	27	62,9 % (18,0; 84,7)	21	46	54,4 % (22,0; 74,2)
HPV-56	4	10	59,9 % (-47,1; 91,5)	7	13	46,1 % (-45,2; 81,8)
HPV-66	4	10	60,0 % (-46,7; 91,6)	7	16	56,4 % (-12,1; 84,8)

n = number of cases

At the time of the final study analysis, statistically significant vaccine efficacy against 6-month persistent infection has been observed for HPV types 31, 33 and 45 in the ATP cohort and for HPV types 31, 33, 45 and 51 in the TVC-1 cohort. Statistically significant vaccine efficacy against CIN2+ has been observed for HPV types 31, 51 and 58 in the ATP cohort and for HPV types 31, 33, 35 and 51 in the TVC-1 cohort.

At the end of study analysis, more cases were accrued and a lower limit of the 95 % CI above zero has been observed for HPV types 31, 33, 45 and 51 for both 6 month persistent

<sup>(1) 3</sup> doses of vaccine, DNA negative for the corresponding HPV type in the analysis at month 0 and month 6

<sup>(2)</sup> types are listed in numerical order and not according to epidemiological data

<sup>(3)</sup> the number of CIN2+ cases associated with HPV-45 on which the estimate of vaccine efficacy was based was limited.

infection and CIN2+in the ATP and TVC-1 cohorts. For CIN2+, a lower limit of the 95 % CI above zero has also been observed for HPV type 39 in the ATP cohort and HPV type 66 in the TVC-1 cohort.

At the time of the final study analysis, statistically significant vaccine efficacy against CIN2+ for all HPV types combined (HPV-31, -33, -35, -39, -45, -51, -52, -56, -58, -59, -66, -68) excluding HPV types 16 and 18 was demonstrated with 54,0 % (96,1 % CI: 34,0; 68,4) in the ATP cohort and 46,0 % (96,1 % CI: 27,0; 60,3) in the TVC-1 cohort. At the end of study analysis, vaccine efficacy against CIN2+ for all HPV types combined excluding HPV types 16 and 18 was 46,8 % (95 % CI: 30,7; 59,4) in the ATP cohort and 40,8 % (95 % CI: 25,5; 53,1) in the TVC-1 cohort.

# Clinical efficacy in women aged 26 years and older:

The efficacy of CERVARIX was assessed in a double-blind, randomised Phase III clinical trial (HPV-015) that included a total of 5 777 women aged 26 years and older. The study was conducted in North America, Latin America, Asia Pacific and Europe, and allowed women with previous history of HPV disease/infection to be enrolled. An interim analysis was performed when all subjects had completed the month 48 study visit.

The primary analyses of efficacy were performed on the ATP cohort for efficacy and the TVC. Vaccine efficacy against the combined primary endpoint (6 month persistent infection and/or CIN1+) associated with HPV-16/18 is summarised in the following table.

Table 7: Vaccine efficacy against 6M PI and/or CIN1+ associated with HPV 16/18 in ATP and TVC

110							
HPV-16/18	ATP <sup>(1)</sup>			TVC <sup>(2)</sup>			
endpoint	CERVARIX	Control	% Efficacy (97,7 % CI)	CERVARIX	Control	% Efficacy (97,7 % CI)	
	N = 1898	N = 1854		N = 2772	N = 2779		
	n	n		n	n		
6M PI and/or CIN1+	7	36	81,1 % (52,1; 94,0)	90	158	43,9 % (23,9; 59,0)	
6M PI and/or CIN1+ (HPV TAA)	7	36	81,1 % (52,1; 94,0)	89	155	43,5 % (23,1; 58,7)	

N = number of subject in each group

n = number of subjects reporting at least one event in each group

HPV TAA = HPV type assignment algorithm

6M PI = 6-month persistent infection

CIN1+ = CIN1, CIN2, CIN3, AIS or ICC

CI = Confidence Interval

- (1) 3 doses of vaccine, DNA negative and seronegative at month 0 and DNA negative at month 6 for the relevant HPV type (HPV-16 and/or HPV-18)
- <sup>(2)</sup> at least one dose of vaccine, irrespective of HPV DNA and serostatus at month 0. Includes 15 % of subjects with previous history of HPV disease/infection

Vaccine efficacy against 6-month persistent infection was 79,1 % (97,7 % CI [27,6; 95,9]) for HPV-31 and 76,9 % (97,7 % CI [18,5; 95,6]) for HPV-45 in the ATP cohort.

# Clinical efficacy against anal prevalent infection in women aged 18-25 years:

Study HPV-009 evaluated vaccine efficacy against anal prevalent infection at the 4-year study visit. Vaccine efficacy against HPV-16/18 and against non-vaccine types HPV-31/33/45 is presented in Table 8. Cervical infection in the same women at the same visit was assessed for comparison purpose.

Table 8: Efficacy against anal and cervical prevalent infection associated with HPV-16/18

and HPV-31/33/45 in study HPV-009

		Number of	Number of HPV-16/18	HPV 16/18		Number of	Number of HPV-	HPV- 31/33/45
		women	infections	vaccine efficacy (95 % CI)		women	31/33/45 infection	vaccine efficacy (95 % CI)
				Aı	านร			
	HPV group	2 103	47	62,0 % (47,1; 73,1)	HPV group	2 103	55	49,4 % (30,3; 63,6)
Full askant*	Control group	2 107	124		Control group	2 107	109	
Full cohort*	Cervix							
	HPV group	2 103	40	76,4 % (67,0; 83,5)	HPV group	2 103	76	45,2 % (27,7; 58,7)
	Control	2107	170	,	Control	2 107	139	
	J	I	1	Ar	nus	-1		•
	HPV group	1 003	8	83,6 % (66,7; 92,8)	HPV group	1 629	31	61,8 % (42,8; 75,0)
Restricted	Control group	986	48		Control	1 684	84	
cohort**				Ce	rvix		•	•
	HPV group	1 003	10	87,9 % (77,4; 94,0)	HPV group	1 629	49	51,3 % (31,9; 65,5)
	Control group	986	81	,	Control group	1 684	104	

HPV group: treatment group vaccinated with CERVARIX vaccine

Control group: treatment group vaccinated with modified Havrix vaccine (Hepatitis A vaccine)

## Vaccine-Induced Immunogenicity:

The antibody response to HPV-16 and HPV-18 was measured using a type specific ELISA which was shown to strongly correlate with neutralization assays (including pseudovirion-based neutralizing assay developed by the US National Cancer Institute). Transudation of antibodies from serum to the cervical mucosa has been demonstrated in clinical trials.

The immunogenicity induced by three doses of CERVARIX has been evaluated in 5 303 female subjects from 9 to 55 years of age and over 800 male patients aged 10 to 18 years.

In clinical trials, more than 99 % of initially seronegative subjects had seroconverted to both HPV type 16 and 18 one month after the third dose. Vaccine-induced IgG Geometric Mean Titres (GMT) were well above titres observed in women previously infected but who cleared HPV infection (natural infection). Initially seropositive and seronegative subjects reached similar titres after vaccination.

## Immunogenicity in women aged 15 to 25 years:

The immune response against HPV-16 and HPV-18 was evaluated up to 76 months (after first vaccination in study HPV-001/007) in women 15 to 25 years old at the time of vaccination. In study HPV-023, this immune response continued to be evaluated up to 9,4 years (113 months) after first vaccination in a subset of the population from study HPV-001/007.

In study HPV-023, 100 % of women were seropositive for both HPV-16 and HPV-18 by ELISA or by pseudovirion-based neutralizing assay (PBNA) up to 9,4 years after first vaccination.

Vaccine-induced IgG Geometric Mean Titres (GMT) for both HPV-16 and HPV-18 peaked at month 7 and then declined to reach a plateau from month 18, with no substantial decline up to the end of the follow-up period (month 113). At month 113 GMTs for both HPV-16 and HPV-18, were

<sup>\*</sup>Full cohort included all women with anal specimens available

<sup>\*\*</sup> Restricted cohort for efficacy against HPV16/18 infection included subjects from the full cohort with no evidence of prevalent cervical HPV 16 and HPV 18 infection or HPV 16 and HPV 18 antibodies before vaccination, who received three doses of the HPV or control vaccines. Restricted cohort for efficacy against HPV-31/33/45 infection included women from the full cohort with no evidence of prevalent cervical HPV 31, 33, or 45 infections before vaccination, and who received three doses of the HPV or control vaccine.

still at least 11-fold higher than titres observed in women previously infected but who cleared HPV infection (natural infection) and 100 % of the women were seropositive for both antigens. In study HPV-008, immunogenicity up to month 48 was similar to the response observed in study HPV-001/007. A similar kinetic profile was observed with the neutralising antibodies.

Bridging the efficacy of CERVARIX demonstrated in 15 to 25 year olds to other age groups: In a pooled analysis, 99,7 % and 100 % of females aged 9 years seroconverted to HPV types 16 and 18, respectively after the third dose (at month 7) with GMTs at least 1,4-fold and 2,4-fold

higher as compared to females aged 10-14 years and 15 to 25 years, respectively.

In two clinical trials performed in girls aged 10 to 14 years, all subjects seroconverted to both HPV type 16 and 18 after the third dose (at month 7) with GMTs at least 2-fold higher as compared to women aged 15 to 25 years.

In an ongoing clinical trial (HPV-070) performed in girls aged 9 to 14 years receiving a 2-dose schedule (0, 6 months or 0, 12 months), all subjects seroconverted to both HPV types 16 and 18, one month after the second dose. The immune response after 2 doses in females aged 9 to 14 years was demonstrated to be non-inferior to the immune response after 3 doses in women aged 15 to 25 years.

The efficacy of CERVARIX is inferred on the basis of immunogenicity data observed in girls vaccinated from age 9 to 14 years.

# Immunogenicity in women aged 26 years and older:

In the Phase III study (HPV-015) in women 26 years and older, at the 48-month time point, i.e. 42 months after completion of the full vaccination course, 100 % and 99,4 % of initially seronegative women remained seropositive for anti-HPV-16 and anti-HPV-18 antibodies, respectively. Antibody titers peaked at month 7 then gradually declined up to month 18 and stabilized to reach a plateau up to month 48.

In another clinical study (HPV-014) performed in women aged 26 to 55 years (N = 362), all subjects were seropositive to both HPV type 16 and 18 after the third dose (at month 7). The GMTs were lower in this population compared to women aged 15 to 25 years. However, all subjects remained seropositive for HPV-16 and all subjects except one remained seropositive for HPV-18 throughout the follow-up phase (up to month 48) maintaining antibody levels at an order of magnitude above those encountered after natural infection.

# Comparison of immunogenicity of CERVARIX and Gardasil: *In girls aged 9 to 14 years:*

In a comparison trial with Gardasil in girls aged 9-14 years, superiority of the immune response elicited by CERVARIX administered according to the 2-dose schedule 0, 6 months compared to that of Gardasil administered according to the 2-dose 0, 6 months and the standard 3-dose 0, 2, 6 months schedules was demonstrated for both HPV-16 and HPV-18 by ELISA.

## In women aged 18 to 45 years:

In a non-inferiority comparative trial with Gardasil (study HPV-010) in women aged 18-45 years, non-inferiority of the immune response elicited by CERVARIX was demonstrated for both HPV-16 and HPV-18 neutralizing antibodies in all age cohorts up to 5 years after first vaccination.

# Immunogenicity in HIV infected women

In a clinical study performed in 120 HIV positive asymptomatic subjects aged 18 to 25 years (60 subjects received CERVARIX), all subjects were seropositive to both HPV type 16 and 18 after the third dose (at Month 7) and the seropositivity for HPV type 16 and 18 was maintained up to Month 12. The GMTs appear to be lower in this population than observed in HIV negative subjects but were more than fifteen-fold higher than the response to natural HPV infection and equal to or above GMT levels for which sustained efficacy has been demonstrated.

CERVARIX was shown to be generally well tolerated in women aged 18-25 years infected with HIV up to six months after the last vaccine dose and over the 12 months trial period, the vaccine did not affect the CD4+ cell count, the HIV viral load and the HIV clinical stage.

## Immunogenicity in males aged 10 to 18 years:

Immunogenicity in males was assessed in 2 clinical trials. The data showed comparable immunogenicity in males and females. In study HPV-011, all subjects seroconverted to both HPV-16 and -18 and GMT levels were non inferior to those observed in females aged 15 to 25 years in study HPV-012.

# Pharmacokinetic properties:

Evaluation of pharmacokinetic properties is not required for vaccines.

#### INDICATIONS:

CERVARIX is indicated from the age of 9 years for the prevention of persistent infection, premalignant ano-genital lesions (cervical, vulvar, vaginal and anal) and cervical, vulvar, vaginal and anal cancers (squamous-cell carcinoma and adenocarcinoma) caused by oncogenic Human Papillomaviruses (HPV) (see PHARMACOLOGICAL ACTION and WARNINGS AND SPECIAL PRECAUTIONS).

#### CONTRA-INDICATIONS:

CERVARIX should not be administered to subjects with known hypersensitivity to any component of the vaccine (see COMPOSITION).

#### **WARNINGS AND SPECIAL PRECAUTIONS:**

Syncope (fainting) can occur following, or even before, any vaccination as a psychogenic response to the needle injection. It is important that procedures are in place to avoid injury from faints.

As with other vaccines, the administration of CERVARIX should be postponed in subjects suffering from acute severe febrile illness. However, the presence of a minor infection, such as a cold, should not result in the deferral of vaccination.

CERVARIX should under no circumstances be administered intravascularly or intradermally. No data are available on subcutaneous administration of CERVARIX.

As for other vaccines administered intramuscularly, CERVARIX should be given with caution to individuals with thrombocytopenia or any coagulation disorder since bleeding may occur following an intramuscular administration to these subjects.

As with any vaccine, a protective immune responses may not be elicited in all vaccinees.

CERVARIX is a prophylactic vaccine. It is not intended to prevent progression of HPV-related lesions present at the time of vaccination.

Vaccination is primary prevention and is not a substitute for regular cervical screening (secondary prevention) or for precautions against exposure to HPV and sexually transmitted diseases.

Except for asymptomatic human immunodeficiency virus (HIV) infected subjects for whom limited data are available (see Pharmacodynamic Properties), there are no data on the use of CERVARIX in subjects with impaired immune responsiveness such as patients receiving immunosuppressive treatment. For these individuals an adequate immune response may not be elicited.

Duration of protection has not fully been established. Sustained protective efficacy has been observed for up to 9,4 years after the first dose. Long-term studies are ongoing to establish the duration of protection (see PHARMACOLOGICAL ACTION).

It is good clinical practice to precede vaccination by a review of the medical history (especially with regard to previous vaccination and possible occurrence of undesirable events) and a clinical examination.

As with all injectable vaccines, appropriate medical treatment and supervision should always be readily available in case of a rare anaphylactic event following the administration of the vaccine. HPV-16 and HPV-18 are not responsible for all cervical cancers (see PHARMACOLOGICAL ACTION). Other oncogenic HPV types can also cause cervical cancer. HPV infections and related clinical outcomes due to these other types may not be prevented by vaccination. CERVARIX does

not provide protection against all oncogenic HPV types (see PHARMACOLOGICAL ACTION).

## Effect on ability to drive and use machines:

No studies on the effects on the ability to drive or use machines have been performed.

# **INTERACTIONS:**

Use with other vaccines:

CERVARIX can be given concomitantly with any of the following vaccines: reduced antigen diphtheria-tetanus-acellular pertussis vaccine (dTpa), inactivated poliovirus vaccine (IPV) and the combined dTpa-IPV vaccine; hepatitis A (inactivated) vaccine (HepA), hepatitis B (rDNA) vaccine (HepB) and the combined HepA-HepB vaccine.

Administration of CERVARIX at the same time as Twinrix (combined HepA-HepB vaccine) has shown no clinically relevant interference in the antibody response to the HPV and hepatitis A antigens. Anti-HBs geometric mean antibody titers were lower on co-administration, but the clinical significance of this observation is not known since the seroprotection rates remain unaffected. The proportion of subjects reaching anti-HBs  $\geq$  10 mIU/ml was 98,3 % for concomitant vaccination and 100 % for Twinrix alone.

If CERVARIX is to be given at the same time as another injectable vaccine, the vaccines should always be administered at different injection sites.

# **Use with hormonal contraceptive:**

In clinical efficacy studies, approximately 60 % of women who received CERVARIX used hormonal contraceptives. There is no evidence that the use of hormonal contraceptives has an impact on the efficacy of CERVARIX.

As with other vaccines it may be expected that, in patients receiving immunosuppressive treatment, an adequate response may not be elicited.

# Incompatibilities:

In the absence of compatibility studies, this medicinal product must not be mixed with other medicinal products.

## PREGNANCY AND LACTATION:

**Pregnancy:** The effect of CERVARIX on embryo-foetal, peri-natal and post-natal survival and development has been assessed in rats. Such animal studies do not indicate direct or indirect harmful effects with respect to fertility, pregnancy, embryonal/foetal development, parturition or post-natal development.

Data in pregnant women collected as part of clinical trials, pregnancy registries and epidemiological studies do not suggest that vaccination with CERVARIX alters the risk of abnormal outcomes in neonates including birth defects. Data are insufficient to conclude whether or not vaccination with CERVARIX affects the risk of spontaneous abortion.

Women who are pregnant or trying to become pregnant, are advised to postpone vaccination until completion of pregnancy.

**Lactation:** The effect on breastfed infants of the administration of CERVARIX to their mothers has not been evaluated in clinical studies.

CERVARIX should only be used during breastfeeding when the possible advantages outweigh the possible risks.

Serological data suggest a transfer of anti-HPV16 and anti-HPV18 antibodies via the milk during the lactation period in rats. However, it is unknown whether vaccine-induced antibodies are excreted in human breast milk.

## **DOSAGE AND DIRECTIONS FOR USE:**

The vaccination schedule depends on the age of the subjects.

Age at the time of the first injection	Immunization and schedule
9 to and including 14 years*	Two doses each of 0,5 ml. The second dose given between 5 and 13 months after the first dose
From 15 years and above	Three doses each of 0,5 ml at 0, 1, 6 months**

- \* If the second vaccine dose is administered before the 5<sup>th</sup> month after the first dose, a third dose should always be administered.
- \*\* If flexibility in the vaccination schedule is necessary, the second dose can be administered between 1 month and 2,5 months after the first dose and the third dose between 5 and 12 months after the first dose.

Although the necessity for a booster dose has not been established, an anamnestic response has been observed after the administration of a challenge dose (see PHARMACOLOGICAL ACTION).

#### Method of administration:

CERVARIX is for intramuscular injection in the deltoid region (see WARNINGS AND SPECIAL PRECAUTIONS and INTERACTIONS).

# Use and Handling:

A fine white deposit with a clear colourless supernatant may be observed upon storage of the syringe/vial. This does not constitute a sign of deterioration.

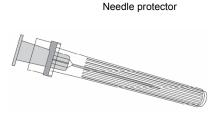
The content of the syringe/vial should be inspected visually both before and after shaking for any foreign particulate matter and/or abnormal physical appearance prior to administration.

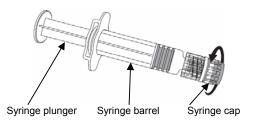
In the event of either being observed, discard the vaccine.

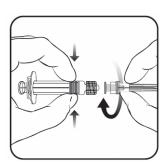
The vaccine should be well shaken before use.

Any unused product or waste material should be disposed of in accordance with local requirements.

# Instructions for administration of the vaccine presented in pre-filled syringe: Needle Syringe







- 1. Holding the syringe barrel in one hand (avoid holding the syringe plunger), unscrew the syringe cap by twisting it anticlockwise.
- 2. To attach the needle to the syringe, twist the needle clockwise into the syringe until you feel it lock (see picture).
- 3. Remove the needle protector, which on occasion can be a little stiff.
- 4. Administer the vaccine.

### SIDE EFFECTS:

## Preclinical safety data:

Non-clinical data reveal no special hazard for humans based on conventional studies of safety pharmacology, acute and repeated dose toxicity, local tolerance, fertility, embryo-foetal and postnatal toxicity (up to the end of the lactation period).

#### Side Effects:

In clinical studies a total of approximately 45 000 doses of CERVARIX were administered to approximately 16 000 female subjects aged 9-72 years and approximately 7 800 doses were administered to approximately 2 600 male subjects aged 10-18 years. These subjects were followed to assess the safety of the vaccine.

The most common reaction observed after vaccine administration was injection site pain which occurred after 78 % of all doses. The majority of these reactions were of mild to moderate severity and were not long lasting.

Adverse reactions considered as being at least possibly related to vaccination have been categorised by frequency.

Frequencies are reported as:

Very common (≥ 1/10)

Common ( $\geq 1/100$  to < 1/10)

Uncommon ( $\geq 1/1~000$  to < 1/100)

Rare (≥ 1/10 000, < 1/1 000).

# Infections and infestations:

Uncommon: upper respiratory tract infection *Blood and lymphatic system disorders:* 

Uncommon: lymphadenopathy **Nervous system disorders:**Very common: headache

Uncommon: dizziness

Gastrointestinal disorders:

Common: gastrointestinal including nausea, vomiting, diarrhoea and abdominal pain

**Skin and subcutaneous tissue disorders:** Common: itching/pruritus, rash, urticaria

# Musculoskeletal and connective tissue and bone disorders:

Very common: myalgia Common: arthralgia

### General disorders and administration site conditions:

Very common: injection site reactions including pain, redness, swelling; fatigue

Common: fever (≥ 38 °C)

Uncommon: other injection site reactions such as induration, local paraesthesia

## **Post Marketing Data:**

# Immune system disorders:

Rare: allergic reactions (including anaphylactic and anaphylactoid reactions), angioedema

# Nervous system disorders:

Rare: syncope or vasovagal responses to injection, sometimes accompanied by tonic-clonic movements.

# KNOWN SYMPTOMS OF OVERDOSAGE AND PARTICULARS OF ITS TREATMENT:

Unknown.

#### **IDENTIFICATION:**

CERVARIX is presented as a turbid white suspension. Upon storage, a fine white deposit with a clear colourless supernatant can be observed.

## PRESENTATION:

0,5 ml of suspension in a pre-filled syringe (type I glass) with a plunger stopper (butyl rubber) with or without needles.

0,5 ml of suspension in vial (type I glass) with a stopper (butyl rubber).

## **STORAGE INSTRUCTIONS:**

Store in a refrigerator (+2 °C to +8 °C).

# DO NOT FREEZE. DISCARD IF THE VACCINE HAS BEEN FROZEN.

Store in the original package in order to protect from light. A fine white deposit with a clear colourless supernatant may be observed upon storage of the syringe/vial. The content of the syringe/vial should be inspected visually both before and after shaking for any foreign particulate matter and/or abnormal physical appearance prior to administration. In the event of either being observed, discard the vaccine.

CERVARIX should be administered as soon as possible after being removed from the refrigerator. However, stability data generated indicate that CERVARIX presented in monodose containers remains stable and can be administered in case it has been stored outside the refrigerator up to three days at temperatures between 8 °C and 25 °C or up to one day at temperatures between 25 °C and 37 °C.

Keep out of reach of children.

**For state packs only:** The Vaccine Vial Monitor (VVM) is part of the label used for all Cervarix batches supplied by GlaxoSmithKline Biologicals. The colour dot that appears on the label of the vial is a VVM. This is a time-temperature sensitive dot that provides an indication of the cumulative heat to which the vial has been exposed. It warns the end user when exposure to heat is likely to have degraded the vaccine beyond an acceptable level.

The interpretation of the VVM is simple. Focus on the central square. Its colour will change progressively. As long as the colour of this square is lighter than the colour of the ring, then the vaccine can be used. As soon as the colour of the central square is the same colour as the ring or of a darker colour than the ring, then the glass container should be discarded. It is absolutely critical to ensure that the storage conditions specified above (in particular the cold

chain) are complied with. GlaxoSmithKline Biologicals will assume no liability in the event CERVARIX has not been stored in compliance with the storage instructions. Furthermore GlaxoSmithKline Biologicals assumes no responsibility in case a VVM is defective for any reason.



Inner square lighter than outer circle. If the expiry date has not been passed, USE the vaccine.



At a later time, inner square still lighter than outer circle. If the expiry date has not been passed, USE the vaccine.



**Discard point:** Inner square matches colour of outer circle. **DO NOT use the vaccine**.



**Beyond the discard point**: Inner square darker than outer ring. **DO NOT use the vaccine**.

# **REGISTRATION NUMBER:**

41/30.1/0366

# NAME AND BUSINESS ADDRESS OF THE HOLDER OF THE CERTIFICATE OF REGISTRATION:

GlaxoSmithKline South Africa (Pty) Ltd 39 Hawkins Avenue Epping Industria 1, 7460

#### DATE OF PUBLICATION OF THE PACKAGE INSERT:

30 September 2016

CERVARIX is a trademark.

GDS-24